


Insulated


Roofing Solutions





SOPHISTICATED Outdoor Living

Make the most of your outdoor living space with a Shademaster® Shelter System. Whether you are after a patio, carport, alfresco, room extension, gazebo or custom solution, the design possibilities are endless with Shademaster.



WHY CHOOSE

Shademaster?

Shademaster Shelter Systems provide you with the solutions you need. Achieve the outdoor living space you desire, with quality Australian made roofing in a range of colours.

STYLE

Australia's largest range of roof and ceiling colour combination profile options and low gloss finishes ensuring seamless integration between indoor and outdoor living spaces.

VERSATILITY

Suitable for a wide range of traditional & modern designs.

FUNCTION

Enjoy year-round comfort and minimal exterior noise with excellent insulating qualities. Insulated roof panels clip together to form a weather-tight, virtually undetectable seal and are moisture-resistant to deter mildew and condensation.

LIGHTING OPTIONS

Integrate Shademaster Naturelite panels to allow natural lighting or opt for Slim LED downlights.

Shademaster Roofing

Endless designs. Engineered to last. We've got you covered with quality tested Shademaster roofing that is designed and built for Australian lifestyles.

MADE IN AUSTRALIA

Crafted in Australia by Shademaster, with experience and expertise in producing premium, high quality products.

MINIMAL MAINTENANCE

A durable and easy-to-clean finish with the 5 Stage Coating Proces.

BUSH FIRE RATING

Shademaster insulated roof panels are certified up to BAL40 (Bushfire Attack Level).


10 & 15 YEAR WARRANTY*

Enjoy total peace of mind with a 10 Year Warranty on steel or a 15 Year Warranty on Aluminium Shademaster roof panels.

OPERATIONAL TESTING

Engineered for Australian conditions (to NCC guidelines) and compliant with Australian Standards. Independently tested and approved for cyclonic regions^.

*Conditions apply. See www.shademaster.com.au for warranty document. ^Steel: Refer to James Cook University Testing Report TS740 - December 2013 for further information. NATA Accredited. Aluminium: Malonovic Neale -Consulting Engineers - S8967-RPT01 - "Shademaster Aluminium Insulated Panel Span Tables" - Non-Cyclonic







Shademaster Insulated Roofing 5

GABLE ROOF

Allows maximum air and light to flow through your outdoor living area. It can be free-standing or attached to your home. **SKILLION ROOF**

Simple and versatile, the traditional Skillion roof design integrates easily with any surroundings. It can be free standing or attached to your home.

FLYOVER ROOF


High ceilings and minimal framing create open living areas with optimal airflow and plenty of natural light. It is attached and positioned over an existing roof line.

GABLE & SKILLION ROOF COMBINATION

The spaciousness of the Gable roof design combines well with versatile Skillion roofs to create a unique highlight for any home. It can be free standing or attached to your home.

Design Options

The Shademaster steel and aluminium insulated roofing range is suitable for a variety of structural designs from patios, alfresco areas, outdoor rooms, gazebos, carports, and complete custom designs.



UPGRADE TO Aluminium Roofing

Opt for Aluminium roofing for ultimate environmental protection and durability.

Whilst Shademaster steel roofing is suited for many roofing designs and locations, Aluminium roofing is the ideal choice for coastal and harsh marine environments.



CORROSION RESISTANT

Ideal for marine environments, pool & spa areas.



HIGH STRENGTH Ensures durable structures.



REFLECTIVITY Reflects more heat & cools down quicker

15^H WARRANTY

15 YEAR WARRANTY* Enjoy total peace of mind with a 15 Year Warranty* on Shademaster Aluminium products.

*Conditions apply. See www.shademaster.com.au for warranty document.

Layers

ROOF LAYER

Available with high grade 0.42 steel or 0.9 aluminium with a wide variety of colours, delivering a heat reflective and easy to clean finish.

INSULATION LAYER

Made from an EPS-FR insulated core that is highly insulating and lightweight. This cellular material is bonded under pressure to the roof and ceiling layer with specially formulated adhesive to give strength and durability.


Steel IRP available in 35mm, 55mm, 90mm and 135mm thickness options. Aluminium IRP available in 55mm, 90mm and 135mm thickness options.

F_____

CEILING LAYER

Available with high grade 0.42 steel or 0.9 aluminium, available in a variety of stylish low gloss colours and three different profiles to choose from.

IMPRESSIVE Insulating Performance



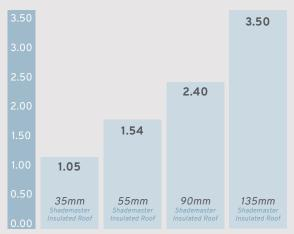
Larger R-values indicate better insulating performance, keeping your covered areas cooler in summer and warmer in winter.

The 'R-value' of material is the measure of its resistance to heat flow across its surface.

COMMON 'R VALUE' EXAMPLES


Glass windows: 0.17 Double glazed windows: 0.50 Single Skin Roof: 0 135mm SHADEMASTER® Insulated Roof: 3.50


Shademaster insulated roof panels have superior insulating properties for all-year-round comfort.



All calculations for the above are based on a mean temperature of 23°C in compliance with AS 4859.1:2002 Section 2.3.3.3

INSULATED Profile Options





Customise your look with the choice of 3 profile options for your new undercover area.

Each panel is 580mm wide and features a clipping system that locks the panels together, forming a virtually undetectable weather-tight seal.


SMOOTH

Clean, modern styling gives the appearance of an internal ceiling.


V140

Stylish look with 140mm wide v-groove spacing offering distinctive visual appeal.

< 140mm >



Lighting Solutions

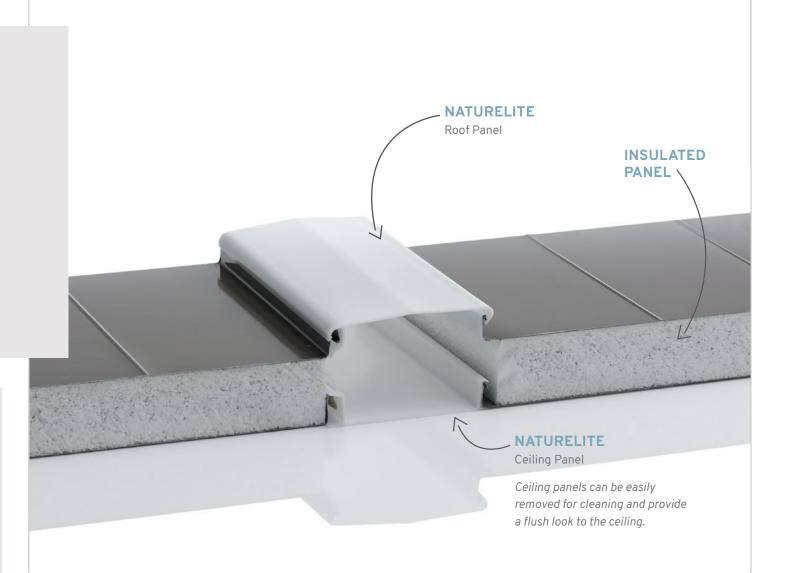




NATURELITE SYSTEM

For letting some light into a dark covered area, Shademaster Shelter Systems offer the perfect natural lighting solution.

The Naturelite System features translucent roof and ceiling panels that integrate with the insulated roof panel to allow natural light to filter through.



SHADEMASTER SLIM LED DOWNLIGHT

An ultra slim, high lumen output and affordable lighting option designed to fit into the smallest of spaces.

This unit can be used in the Shademaster 55mm, 90mm and 135mm Insulated panels.

INSULATED Style Solutions










With the versatility of Shademaster roofing, you can create an insulated environment to perfectly suit your home and lifestyle.

Style applications include patios, alfresco areas, outdoor rooms, gazebos, carports, commercial projects and much more.







COLORBOND® STEELS 5 STAGE COATING PROCESS

A paint system developed for local conditions, further enhanced by the 80% gloss finish, optimizing the roof quality and durability to ensure your Shademaster roof maintains its premium look.

CORROSION RESISTANT

Built to withstand the harsh Australian outdoors with corrosion resistant properties.

COLOUR RETENTION

One of the most durable modern coatings available.

SMOOTH FINISH

Roller coating allows for a consistently smooth finish every time compared to powder coating.

SUPERIOR HIGH GLOSS

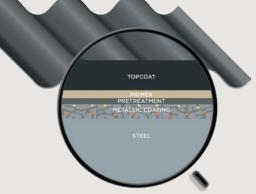
Higher gloss coatings offer more vibrant colour, easy maintenance and enhanced fade resistance.











Shademaster Insulated Roofing 17

INSULATED Colour Options

STEEL

Customise your Shademaster insulated roof with a wide choice of colour combinations.

Simply choose your roof colour, then select your ceiling colour.

Roof Colour:	Roof Colour:	Roof Colour:	Roof Colour:
White Bay	Rock Salt	Yalumba	<i>Joadja</i>
(Thredbo White®)	(Surfmist®)	(Classic Cream™)	(Shale Grey™)
80 Gloss	80 Gloss	80 Gloss	80 Gloss
Roof Colour:	Roof Colour:	Roof Colour:	
Thundercloud^	Nocturnal^	Red Earth^	
(Woodland Grey®^)	(Monument®^)	(Manor Red®^)	
80 Gloss	80 Gloss	80 Gloss	
Ceiling Colour:	Ceiling Colour:	Ceiling Colour:	Ceiling Colour:
White Bay	Rock Salt	Yalumba*	Chardonnay*
(Thredbo White®)	(Surfmist®)	(Classic Cream™)	(Paperbark®)
25 Gloss	25 Gloss	50 Gloss	25 Gloss

^Darker colours may be warranted for use in limited regions check www.shademaster.com.au for details on Shademaster Insulated Roof Panel Warranty *Please check availability as some combination may have limited stock available. For all roof panel orders, specify Topside & Underside colours. *Colours are as accurate as the printing process allows. Please refer to the Colour Deck Swatch.

INSULATED Colour Options

ALUMINIUM

Customise your Shademaster insulated roof with a wide choice of colour combinations.

Simply choose your roof colour, then select your ceiling colour.

Roof Colour:	Roof Colour:
White Bay	Yalumba
(Thredbo White®)	(Classic Cream™)
80 Gloss	80 Gloss
Roof Colour:	Roof Colour:
Joadja	Thundercloud[^]
(Shale Grey™)	(Woodland Grey [®] [*])
<i>80 Gloss</i>	<i>80 Gloss</i>
Roof Colour: Nocturnal^ (Monument ^{®^})80	Ceiling Colour: White Bay (Thredbo White®) 25 Gloss

THICKNESS	R. VALUE	STEEL	ALUMINIUM
35mm	R 1.05	\checkmark	×
55mm	R 1.54	\checkmark	\checkmark
90mm	R 2.40	\checkmark	\checkmark
135mm	R 3.50	\checkmark	\checkmark

 Smaath Profile

 White Bay ceiling colour



^Darker colours may be warranted for use in limited regions check www.shademaster.com.au for details on Shademaster Insulated Roof Panel Warranty *Please check availability as some combination may have limited stock available. For all roof panel orders, specify Topside & Underside colours.



Insulated Roofing Solutions



shademaster.com.au contact US: 1300 511 053

GET INSPIRED BY FOLLOWING US:



© Copyright Metecno Pty Limited ABN 44 096 402 934 trading as Shademaster® ABN 44 096 402 934. The manufacturer reserves the right to change the specification without notice. BlueScope, COLORBOND®, Intramax[™] and colour names are trademarks of BlueScope Steel Limited. The colours shown in this publication have been reproduced to represent actual product colours as accurately as possible. However, given printing limitations, we recommend checking your chosen colour against an actual sample before placing orders. This advice is of a general nature only. Designers must provide for adequate structural performance and other Building Code requirements. Check with NCC for permissible solar absorptance before selection the exterior roof colour. ^Darker colours may be warranted for use in limited regions refer to www.shademaster.com.au as this information is subject to change. Consult Shademaster® or one of our Approved Distributors for your application. BON0598 v1514/06/2023

Explore quality outdoor living solutions with your nearest Shademaster Authorised Dealer

We have your outdoors covered